



(888) 226-3667 (631) 586-8006 (718) 895-6136

Overhead Doors

Sectional overhead doors can be a cost-effective option







Better Looking, Easier to Use, and Low Maintenance

If your business has the overhead space and a need for accessibility, a sectional overhead door may be right for you. Overhead sectional doors are light-weight and can be operated with ease --without the need for motors. However, if you do want to motorize your sectional door, we can do that too.

With so many options available, you can choose from a simple push-up garage type door to a gorgeous restaurant sectional door with glass panels and designer trim. Any way you decide to go, American Door has great options available for you.

AmericanDoor.com (631) 586-8006 (718) 895-6136

9 LUCON DR, DEER PARK, NY 11729

>> Style and Color Options to Match Any Space

>> Impact Resistance Available

>> Insulated and High Wind Options

>> Available with Personnel Door

>> Push-up, Chain Hoist, or Motorized

Panel Options for Sectional Overhead Doors:



Glass: Maximum visual appeal and visibility



Steel: Heavy-duty construction and panel strength.



Full-View: Practical and durable with high visibility.



Insulated: For climate control



Pass Door: Multi-mode access.

Standard Powder Coat Options:



Track Mounting Options:



Standard Lift



High Lift Break-away is standard. Straight incline is available.



Roof Pitch Standard or High Lift.



Vertical Lift Break-away is standard. Straight incline is available.



Low Headroom Rear mount torsion



Low Headroom Front mount torsion



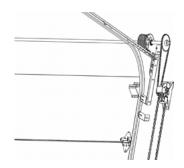
AmericanDoor.com (631) 586-8006 (718) 895-6136 9 LUCON DR, DEER PARK, NY 11729



Operational Options:



Push-up: For light doors. Easy on the pocketbook.

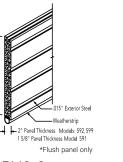


Chain Hoist: Manual assistance for heavier panel doors.



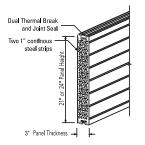
Electric Motor: Convenience and ease of use.

Insulation Options:



R 17.5: PVC Core

21" or 24" Panel Heig



R 26: Dual Thermal Brake and Joint Seal

Some Safety and Security Systems Options for Motorized Doors:

Photo Eye Detects people and vehicles passing the eye	Safety Edge Detects the door closing on an object	Push Button Control Station to control the door	Key Switch Control Restricted access control	In-Ground Loop Senses vehicles approaching
	Radio Remote Remotely operate the door	Horn Alerts bystanders that door is in operation	Strobe Light Alerts bystanders that door is in operation	
	We'll be happy to a	and more ssist you with all needs. Just call	of your security do	Dr





