# MODELS 8300/8500 830046/8500AG

# CLASSIC STEEL

Model 8300AG, Contemporary panel, Medium Oak plank Wood Grain Impressions™ finish, Clear IV windows

# DOOR FEATURES

### Effective Joint Seals -

Snug-fitting tongue-and-groove section joints reduces wind and weather from entering the garage.

Wayne Dalton

GARAGE DOORS

#### Foamed-In-Place Polyurethane -

**Insulation** Thermally efficient with a U-factor\* if of .15 and an R-value\*\* of 12.12 for Model 8300 and a U-factor\* if 0.12 and an R-value\*\* of 16.22 for Model 8500.

#### Heavy Gauge Steel End Caps <

Wrap-around end caps trim out door edges for better appearance, improved strength and protect the insulation from damage.

\*U-factor is independently tested and verified per ANSI/DASMA 105 using solid doors and specific product sizes.

\*\*Wayne Dalton uses a calculated door section R-value for our insulated doors.



Nylon rollers with solid steel shafts provide years of smooth, quiet and dependable operation.

# High Cycle Spring Option

Choose a 25,000 cycle spring for more than twice the life of a standard torsion spring.

### Wind Load Options Available

with structural reinforcements for use in coastal or high wind regions.



# Limited Lifetime Warranty



#### For Colonial and Contemporary Panels

For Colonial and Cont	emporary Panels			
Clear I	Clear III*	Cascade I	Cascade III*	Cathedral I
Stockton I	Stockton III*	Arched Stockton* <sup>††</sup>	Stockbridge*	Prairie I
Waterton I	Waterton III*	Williamsburg I <sup>++</sup>	Sherwood I	Narrow <sup>†*</sup>
Double Narrow <sup>†*</sup>				
For Ranch Panels				
	4 <b>11</b> h 4 <b>11</b> h			
Clear II	Cascade II	Cathedral II	Prairie II	Sherwood II**
Stockbridge II	Stockton II	Waterton II	Williamsburg II** <sup>††</sup>	
	nels (Models 8300/8300			
Ashton IV	Cascade IV	Cathedral IV	Arched Stockton IV** <sup>††</sup>	Clear IV
Ruston IV	Sherwood IV	Stockbridge IV (3-Lite)	Stockbridge IV (4-Lite)	Stockford IV
			491h 491h	
Stockton IV (4-Lite)	Stockton IV (6-Lite)	Stockton IV (8-Lite)	Stockton IV (8-Lite Arched)	Stockton IV (12-Lite
	21			
Waterton IV	Williamsburg IV <sup>††</sup>	Wyndbridge IV**	Williamsburg IV Double Car <sup>††</sup>	
For Sonoma Panels				
		Cathedral I	Clear I	Clear III
Stockbridge	Stockton I	Stockton III	Arched Stockton <sup>††</sup>	Waterton I
$\diamond\diamond\diamond\diamond$				
Waterton III				

Waterton III

\*Contemporary Panel only.

†Available for Wood Grain Impressions finishes only.

\*\*Available only on doors with an even number of panels.

ttChoice of single or double arch is available for arched top double car windows.

Not all windows available in all areas. Windows shown are typical of an 8' wide door and placement may vary by panel design. Consult your dealer for details.

# **Choose Your Style**









# **Choose Your Color**

# **Paint Finishes**

Wood grain embossment







Wood Grain Impressions<sup>™</sup> Finishes\*



Black



Sonoma

Taupe





Sonoma Ranch (Models 8300/ 8300AG only)



Contemporary



Terra Bronze

Available with the TruChoice® Color System, Wayne Dalton's custom painting process that offers more than 6,000 colors. See dealer for details.

Brown

White







Stucco embossment

Cedar Plank



**Beachwood Plank** 



Medium Oak Plank



Achieve the stunning and authentic appearance of real wood with a digitally printed, non-repeating grain on a durable steel garage door. This innovative design allows you to enjoy the beauty of wood without compromising on the strength and longevity of steel.

Carbon Oak Plank

**Bi-Directional Wood-Grain Finishes** Wood grain embossment

Available on Sonoma and Sonoma Ranch panel only







\*Digital Print wood-grain finishes only available with Clear IV or Narrow windows and clear or obscure glass.

Actual colors may vary from brochure due to fluctuations in the printing process. Always request a color sample from your dealer for accurate color matching before ordering your door.



# **Garage Door Design Center**

To see this door on your home, visit **wayne-dalton.com**, or download our Garage Door Design Center app. Upload a photo of your home and experiment with panel designs, color options, window styles and decorative hardware designs. Instant curb appeal awaits you with just a click of your mouse.



Wayne Dalton participates in the DASMA Thermal Performance Verification Program. The program verifies the thermal performance of sectional garage doors. The lower the U-factor rating, the better the thermal performance.

# THERMAL PERFORMANCE



Symbol indicates verified U-factor rating in accordance with the DASMA Thermal Performance Verification Program.



2501 S. State Hwy. 121 Bus., Ste 200 Lewisville, TX 75067

wayne-dalton.com



© 2023 Wayne Dalton, a Division of Overhead Door Corporation. Consistent with our policy of continuing product improvement, we reserve the right to change product specifications without notice or obligation. Item W900-1212 08/23

**DISTRIBUTED BY:** 

#### Window Placement Options (Models 8300AG/8500AG)

Optional window placements available with Clear I, Clear II or Clear III windows only. Standard window placement (Models 8300/8500) on top or intermediate row only.

**Double Row Option** 

Colonial, Ranch, Sonoma,

Sonoma Ranch and

Contemporary panels.

(top and intermediate)

#### **Vertical Option**

(left or right)



Colonial, Ranch, Sonoma Ranch and Contemporary panels only.

# **Glass Options**



Clear<sup>†</sup>





Gray Tinted Tempered

Green Tinted Tempered

Vertical and Horizontal

Colonial, Ranch, Sonoma

Ranch and Contemporary

(left or right)

panels.



### All Window Option



Contemporary panel.




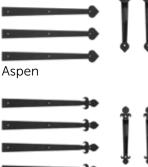
Satin Etched Privacy<sup>†</sup>

Obscure<sup>†</sup>


<sup>†</sup>Insulated glass available.

# **Choose Your Decorative Hardware**





Fleur-de-Lis



Spear



Model 8300, Contemporary panel, Cedar plank Wood Grain Impressions™ finish, Clear IV windows



Model 8300AG, Contemporary panel, Beachwood plank Wood Grain Impressions™ finish, Clear IV windows